Circa 1948 (incomplete)

# TELETYPE EQUIPMENT DATA


### TELETYPE EQUIPMENT DATA

### INDEX

	Description Sheet No
PAGE PRINTERS	
Model 15, Sending-Receiving	2D1-1
Model 15, Receiving-Only	2D2-1
Model 15, Sending-Receiving — Console Mounted	2D4-1
Model 15, Receiving-Only - Console Mounted	2D5-1
Model 20, Sending-Receiving (6-Unit Code)	20D1-1
Model 20, Receiving-Only (6-Unit Code)	20D2-1
Model 28 — Console Mounted	28 <b>D</b> 1
TAPE PRINTERS	
Model 14, Sending-Receiving	1D1-1
Model 14, Receiving-Only	1D2-1
Model 31, Sending-Receiving (special lightweight)	17 <b>D</b> 1-1
TAPE PERFORATORS	
Model 15 (DPE)	8D2
TAPE REPERFORATORS — NONTYPING	
Model 14 — for Use with Model 19 Composite Set	9 <b>D</b> 1-1
Model 20 (6-Unit Code)	21D1-1
TAPE REPERFORATORS — TYPING	
Model 14, Sending-Receiving	10D4-1
Model 14, Receiving-Only	10D3-1
Model 14, Receiving-Only — Console Mounted	10D5-1
Model 14, Receiving-Only — for Use with Model 19 Composite Set	10D1-1
TAPE TRANSMITTER DISTRIBUTORS	
Model 14, Standard	19D1-1
Model 14, with All-Metal Clutch (for 100 w.p.m.)	19 <b>D</b> 5
Model 14, Multiple Message (3-Gang)	19 <b>D</b> 2-1
Model 14, Multiple Numbering (3-Gang)	19 <b>D</b> 3-1
Model 20 (6-Unit Code)	19 <b>D</b> 4-1

TELETYPE EQUIPMENT DATA	Inde Page
·	Description Sheet No.
REPERFORATOR TRANSMITTER DISTRIBUTORS (FRXD)	
Nontyping	7D2-1
Typing	11D3-1
TORN-TAPE RELAY SYSTEMS	
Torn-Tape Message Relay Equipment	23D1
COMBINATION SETS	
Model 19 Composite Set — Page Printer, Perforator Transmitter Key- board, Transmitter Distributor. Table Mounted	4D-1
Model 15 Send-Receive Page Printer with Perforator Transmitter Keyboard. Console Mounted	2D6-1
Perforator with Transmitter Distributor. Table Mounted	6 <b>D</b> 1-1
Nontyping Reperforator with Transmitter Distributor. Table Mounted	7D1-1
Typing Reperforator (receive-only) with Transmitter Distributor. Table  Mounted	11D1-1 11D2-1
Typing Reperforator (send-receive) with Transmitter Distributor. Table	
Mounted	11D4-1
Tape Transmission Duplex Set, with Receive-only Page Printer	3D1-1
Tape Transmission Duplex Set, with Send-Receive Page Printer	3D2-1
AUXILIARY APPARATUS	
Signal Distortion Test Set — Stroboscopic	5D1-1
Signal Distortion Test Set — Portable	5D2-1
Rectifier Data	12D1
Station Selector — for Table Mounting	18D1-1
Station Selector — with Console	18D2-1
Cabinet for Multiple Mounting of Apparatus Units	22D1-1

### MISCELLANEOUS INFORMATION



### TELETYPE MODEL 14 SENDING-RECEIVING TAPE PRINTER SET WITH TABLE

The Teletype Model 14 sending-receiving tape printer set provides means for interchanging type-written telegraph messages between two or more points. Transmission is accomplished through direct keyboard operation, and messages are received in printed form on standard width (approximately  $\frac{3}{8}$ ") tape.

#### Teletype Code

FP Typing Unit (with synchronous or governed motor; type arrangement as specified)

FK Keyboard Base (keytop arrangement as specified)

RY Line Relay

C Cover

Copyholder

XRT Table \*

REC Rectifier (not required at DC stations) \*

Speed Indicator (required with governed motors)

Power Accessories (fusetrons, resistor assemblies, etc. as required)

\* Note: Not depicted on opposite page—see set photograph on page 1.


COMPLETE SET WITH TABLE . . . .

TABLE ONLY ....

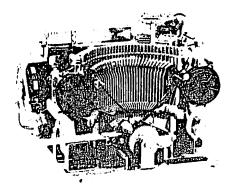
APP	ROXIMATE WEIGHT	D	IMENSIONS	3
NET	SHIPPING (DOMESTIC)	WIDTH	DEPTH	HEIGHT
118 lbs.	161 lbs.	18''	211/2"	38¾"
45 lbs.	59 lbs.	18''	211/2''	261/2''

Approximate Operating Power Requirements:


Including Rectifier—125 Watts at 115 Volts AC (60 cycles)



COVER



TYPING UNIT



KEYBOARD BASE




LINE RELAY



COPYHOLDER





### TELETYPE MODEL 14 RECEIVING-ONLY TAPE PRINTER SET WITH TABLE

The Teletype Model 14 receiving-only tape printer set provides means for receiving typewritten telegraph messages in printed tape form. The standard tape used by Teletype'Model 14 printers is approximately  $\frac{3}{8}$ " wide.

#### Teletype Code

**FP** Typing Unit (with synchronous or governed motor; type arrangement as specified)

FB Base

RY Line Relay

C Cover

XRT Table \*

REC Rectifier (not required at DC stations) \*

Speed Indicator (required with governed motors)

Power Accessories (fusetrons, resistor assemblies, etc., as required)

\* Note: Not depicted on opposite page—see set photograph on page 1.


COMPLETE SET WITH TABLE . . . .

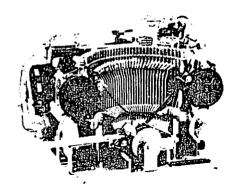
TABLE ONLY ....

APPF	ROXIMATE WEIGHT	Г	IMENSION	S
NET	SHIPPING (DOMESTIC)	WIDTH	DEPTH	HEIGHT
111 lbs.	151 lbs.	18''	211/2"	373/4′′
45 lbs.	59 lbs.	18"	211/2"	261/2''


Approximate Operating Power Requirements:

Including Rectifier—125 Watts at 115 Volts AC (60 cycles)





TYPING UNIT

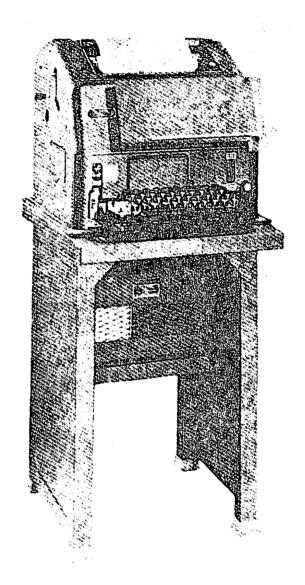




LINE RELAY

BASE

SPEED INDICATOR



### TELETYPE MODEL 15 SENDING-RECEIVING PAGE PRINTER SET WITH TABLE

The Teletype Model 15 sending-receiving page printer set provides means for interchanging typewritten telegraph messages between two or more points. Transmission is accomplished through direct keyboard operation, and messages are received in printed page form on continuous roll or multifold paper.

Teletype Code

**BP** Typing Unit (friction or sprocket paper feed; type arrangement as specified)

BB Base

MU Motor Unit (synchronous or governed)

**Set of Gears** (different ratios for synchronous and governed motor units)

**BK Keyboard** (keytop arrangement as specified)

RY Line Relay

C Cover

Cover Front Plate (sending-receiving)

Copyholder

XRT Table \*

REC Rectifier (not required at DC stations) \*

Speed Indicator (required with governed motors)

Paper Supply Box Assembly (used with sprocket feed printers)

Power Accessories (fusetrons, resistor assemblies, etc., as required)

\* Note: Not depicted on opposite page—see set photograph on page 1.

TABLE ONLY ....


APPI	ROXIMATE WEIGHT	I	DIMENSION	S
NET	SHIPPING (DOMESTIC)	WIDTH	DEPTH	HEIGHT
166 lbs.	228 lbs.	18"	211/2"	42''
45 lbs.	59 lbs.	18"	211/2"	261/2''

Approximate Operating Power Requirements:


Including Rectifier—160 Watts at 115 Volts AC (60 cycles)





COPYHOLDER



TYPING UNIT








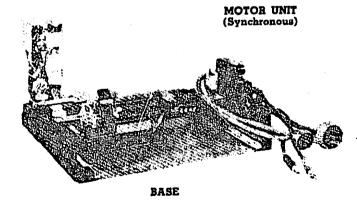
SET OF GEARS












KEYBOARD



### TELETYPE MODEL 15 RECEIVING-ONLY PAGE PRINTER SET WITH TABLE

The Teletype Model 15 receiving-only page printer set provides means for receiving typewritten telegraph messages in printed page form on continuous roll or multifold paper.

Teletype Code

**BP** Typing Unit (friction or sprocket paper feed; type arrangement as specified)

BB Base

MU Motor Unit (synchronous or governed)

Sets of Gears (different ratios for synchronous and governed motor . units)

RY Line Relay

C Cover

Cover Front Plate (receiving)

XRT Table \*

REC Rectifier (not required at DC stations) \*

Speed Indicator (required with governed motors)

Paper Supply Box Assembly (used with sprocket feed printers)

Power Accessories (fusetrons, resistor assemblies, etc. as required)

\* Note: Not depicted on opposite page—see set photograph on page 1.


COMPLETE SET WITH TABLE . . . .

TABLE ONLY.

APP	ROXIMATE WEIGHT	I	DIMENSION	S
NET	SHIPPING (DOMESTIC)	WIDTH	DEPTH	HEIGHT
153 lbs.	212 lbs.	18"	211/2"	42"
45 lbs.	59 lbs.	18"	211/2"	261/2''

Approximate Operating Power Requirements:


Including Rectifier—160 Watts at 115 Volts AC (60 cycles)



TYPING UNIT



COVER FRONT PLATE



SET OF GEARS




LINE RELAY




MOTOR UNIT (Governed)



MOTOR UNIT (Synchronous)



BASE



## TELETYPE MODEL 15 SENDING-RECEIVING PAGE PRINTER SET WITH CONSOLE

The Teletype Model 15 sending-receiving page printer set provides means for interchanging type-written telegraph messages between two or more points. Transmission is accomplished through direct keyboard operation, and messages are received in printed page form on continuous roll or multifold paper.

The all-metal console encloses and supports all essential equipment for the set. Designed both for appearance and utility, this console provides maximum convenience and service accessibility whether the set is employed as an individual station or in composite arrangement with other Teletype console sets.

(Complete description, installation and adjustment information for this console may be obtained from Teletype Specification S-5537.)

#### Teletype Code

**BP Typing Unit** (friction or sprocket paper feed; type arrangement as specified)

BB Base

MU Motor Unit (synchronous or governed)

Set of Gears (different ratios for synchronous and governed motor units)

**BK** Keyboard (keytop arrangement as specified)

RY Line Relay

AC Console (includes platen hand wheel)

(electrical service assembly not included)

Electrical Service Assembly (as specified)

Combination Copyholder and Scheduleholder

REC Rectifier (not required at DC stations)

Speed Indicator (required with governed motors)

Paper Supply Box and Form Accumulating Shelf (used with sprocket feed printers)


APPROXIMATE WEIGHT			
NET SHIPPING (DOMESTIC)			
COMPLETE SET WITH CONSOLE 215 lbs. 292 lbs.			
CONSOLE ONLY	131 lbs.	171 lbs.	

APRROXIMATE DIMENSIONS			
CONSOLE POSITION	WIDTH	DEPTH	HEIGHT
CLOSED	20''	22''	43''
FULLY EXTENDED*	20''	35"	57"

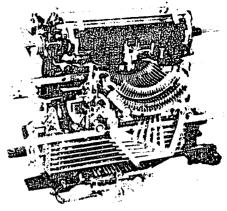
Approximate Operating Power Requirements:

\*See Page 4

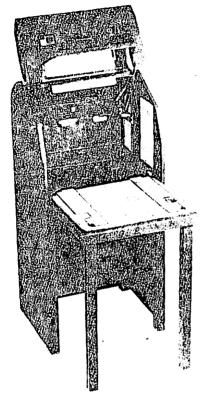
Including Rectifier — 160 Watts at 115 Volts AC (60 cycles)



COMBINATION COPYHOLDER AND SCHEDULEHOLDER



TYPING UNIT



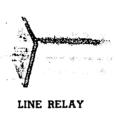
SPEED INDICATOR



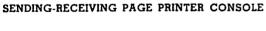
SET OF GEARS




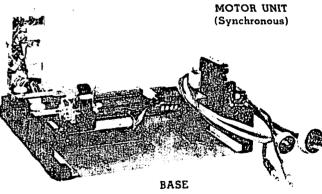
MOTOR UNIT (Governed)














KEYBOARD



TYPICAL ELECTRICAL SERVICE ASSEMBLY (Hinged Bottom Shown Open)



SET IN SERVICING POSITION



### TELETYPE MODEL 15 RECEIVING-ONLY PAGE PRINTER SET WITH CONSOLE

The Teletype Model 15 receiving-only page printer set provides means for receiving typewritten telegraph messages in printed page form on continuous roll or multifold paper.

The all-metal console encloses and supports all essential equipment for the set. Designed both for appearance and utility, this console provides maximum convenience and service accessibility whether the set is employed as an individual station or in composite arrangement with other Teletype console sets.

(Complete description, installation and adjustment information for this console may be obtained from Teletype Specification S-5537.)

Teletype Code

**BP** Typing Unit (friction or sprocket paper feed; type arrangement as specified)

BB Base

MU Motor Unit (synchronous or governed)

Set of Gears (different ratios for synchronous and governed motor units)

RY Line Relay

AC Console (includes platen hand wheel)

(electrical service assembly not included)

Electrical Service Assembly (as specified)

Combination Copyholder and Scheduleholder (optional)

REC Rectifier (not required at DC stations)

Speed Indicator (required with governed motors)

Paper Supply Box and Form Accumulating Shelf (used with sprocket feed printers)

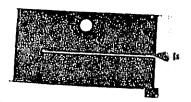
APPROXIMATE WEIGHT			
	NET	SHIPPING (DOMESTIC)	
COMPLETE SET WITH CONSOLE	202 lbs.	275 lbs.	
CONSOLE ONLY	127 lbs.	167 lbs.	

APPRO	XIMATE	DIMENSIO	NS
CONSOLE POSITION	WIDTH	DEPTH	HEIGHT
CLOSED	20''	17"	43''
FULLY EXTENDED*	20''	30"	57"

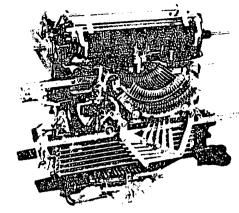
Approximate Operating Power Requirements:

\*See Page 4


Including Rectifier — 160 Watts at 115 Volts AC (60 cycles)



COMBINATION COPYHOLDER AND SCHEDULEHOLDER



TYPING UNIT



RECEIVING-ONLY PAGE PRINTER CONSOLE




SPEED INDICATOR



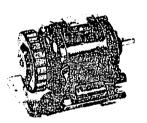
SET OF GEARS



LINE RELAY




MOTOR UNIT (Governed)




MOTOR UNIT (Synchronous)




TYPICAL ELECTRICAL SERVICE ASSEMBLY (Hinged Bottom Shown Open)



BASE



SET IN SERVICING POSITION



# TELETYPE MODEL 15 SENDING-RECEIVING PAGE PRINTER (WITH PERFORATOR TRANSMITTER KEYBOARD) SET WITH CONSOLE

This Teletype Model 15 sending-receiving-perforating set combines facilities for:

- (1) Direct interchange of typewritten telegraph messages.
- (2) Perforation of tape for subsequent transmission.

The perforator transmitter keyboard which serves for direct sending may also be operated independently (whether or not an incoming message is being received) as a high speed perforator in the preparation of tape for subsequent transmission. Or if desired, tape may be perforated simultaneously with direct transmission. Incoming messages are received in printed page form on either continuous roll or multifold paper.

The all-metal console encloses and supports all essential equipment for the set. Designed both for appearance and utility, this console provides maximum convenience and service accessibility whether the set is employed as an individual station or in composite arrangement with other Teletype console sets.

(Complete description, installation and adjustment information for this console may be obtained from Teletype Specification S-5559.)

#### Teletype Code

**BP** Typing Unit (friction or sprocket paper feed; type arrangement as specified)

BB Base

MU Motor Unit (synchronous or governed)

Set of Gears (different ratios for synchronous and governed motor units)

PEX Perforator Transmitter Keyboard (with counting pointer and dial located on the left; keytop arrangement as specified)

RY Line delay

AC Console (includes platen hand wheel)
(electrical service assembly not included)

Electrical Service Assembly (as specified)

Combination Copyholder and Scheduleholder

REC Rectifier (not required at DC stations)

Speed Indicator (required with governed motors)

Paper Supply Box and Form Accumulating Shelf (used with sprocket feed printers)

APPROXIMATE WEIGHT			
	NET	SHIPPING (DOMESTIC)	
COMPLETE SET WITH CONSOLE	263 lbs.	367 lbs.	
CONSOLE ONLY	158 lbs.	218 lbs.	


APPROXIMÄTE DIMENSIONS				
CONSOLE POSITION	WIDTH	DEPTH	HEIGHT	
CLOSED	30"	17"	43"	
FULLY EXTENDED*	30"	35''	57"	


. . .

Approximate Operating Power Requirements:


\*See Page 4

Including Rectifier — 420 Watts at 115 Volts AC (60 cycles)






SENDING-RECEIVING PAGE PRINTER (With Perforator Transmitter Keyboard) CONSOLE




MOTOR UNIT (Governed)




LINE RELAY



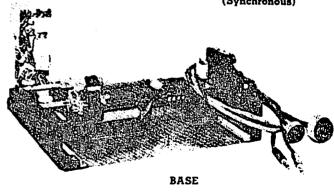
MOTOR UNIT (Synchronous)




TYPICAL ELECTRICAL SERVICE ASSEMBLY (Hinged Bottom Shown Open)




PERFORATOR TRANSMITTER WITH COUNTER





SET IN SERVICING POSITION



# TELETYPE MODEL 15 TAPE TRANSMISSION DUPLEX SET WITH PAGE PRINTER AND TABLE

The Teletype Model 15 tape transmission duplex set with receiving-only printer provides *means* for interchanging typewritten telegraph messages over full-duplex or half-duplex circuits. Messages to be transmitted are prepared on the keyboard perforator and automatically transmitted by the transmitter distributor. Incoming messages are recorded in printed page form on the Model 15 receiving-only page printer. When used on a full-duplex circuit, this set will send and receive messages simultaneously.


Teletype	
Code	Model 15 Receiving-Only Page Printer consisting of:
BP	Typing Unit (friction or sprocket paper feed; type arrangement as specified)
BB	Base
MU	Motor Unit (synchronous or governed)
	Set of Gears (different ratios for synchronous and governed motor units)
RY	Line Relay
$\mathbf{c}_{-i}$	Cover
1.0	Cover Front Plate (receiving-only)
GPE	Model 14 Perforator: (keyboard arrangement as specified)
XD	<b>Model 14 Transmitter Distributor</b> (with synchronous or governed motor)
XRT	Table (with perforator silencing cover and copyholder) *
REC	Rectifier (not required at DC stations) *
	Speed Indicator (required with governed motor)
	Power Accessories (fusetrons, resistor assemblies, etc., as required)
	* Note: Not depicted on opposite page—see set photograph on page 1.

COMPLETE SET
WITH TABLE
:
TABLE ONLY

APPROXIMATE WEIGHT		DIMENSIONS		
NET	SHIPPING (DOMESTIC)	WIDTH	DEPTH	HEIGHT
304 lbs.	452 lbs.	66''	24"	42"
140 lbs.	228 lbs.	66"	24''	261/2''

Approximate Operating Power Requirements:

Including Rectifier—400 Watts at 115 Volts AC (60 cycles)





COVER FRONT PLATE




SPEED INDICATOR




SET OF GEARS

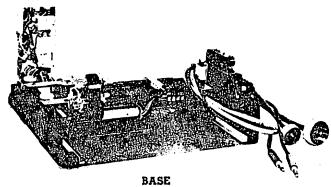
LINE RELAY




TRANSMITTER DISTRIBUTOR




TYPING UNIT




J.1.








MOTOR UNIT (Synchronous)



PERFORATOR



# TELETYPE MODEL 15 TAPE TRANSMISSION DUPLEX SET WITH PAGE PRINTER AND TABLE (including facilities for direct keyboard transmission)

The Teletype Model 15 tape and direct keyboard transmission duplex set with sending-receiving page printer provides means for interchanging typewritten telegraph messages over full-duplex or half-duplex circuits. Generally, messages to be transmitted are prepared on the keyboard perforator and transmitted by the transmitter distributor. Transmission also may be accomplished through direct keyboard operation. This provides additional flexibility inasmuch as the automatic tape transmission may be interrupted to inject brief keyboard messages without removing the tape from the transmitter. Incoming messages are recorded in printed page form on the Model 15 sending-receiving page printer. This set when used on a full-duplex circuit will send and receive messages simultaneously.


Teletype Code	·
Coup	Model 15 Sending-Receiving Page Printer consisting of:
ВР	Typing Unit (friction or sprocket paper feed; type arrangement as specified)
BB	Base
MU	Motor Unit (synchronous or governed)
	Set of Gears (different ratios for synchronous and governed motor units)
BK	Keyboard (keytop arrangement as specified)
RY	Line Relay
С	Cover
	Cover Front Plate (sending-receiving)
	Copyholder
GPE	Model 14 Perforator: (keytop arrangement as specified)
XD	<b>Model 14 Transmitter Distributor</b> (with synchronous or governed motor)
XRT	Table (with perforator silencing cover and copyholder) *
REC	Rectifier (not required at DC stations) *
	Speed Indicator (required with governed motors)
	Power Accessories (fusetrons, resistor assemblies, etc., as required)


\* Note: Not depicted on opposite page—see set photograph on page  ${\bf l}.$ 

	APPROXIMATE WEIGHT		DIMENSIONS		
	NET	SHIPPING (DOMESTIC)	WIDTH	DEPTH	HEIGHT
COMPLETE SET WITH TABLE	317 lbs.	468 lbs.	66''	24''	42''
TABLE ONLY	140 lbs.	228 lbs.	66''	24''	261/2''


Approximate Operating Power Requirements:

Including Rectifier—400 Watts at 115 Volts AC (60 cycles)

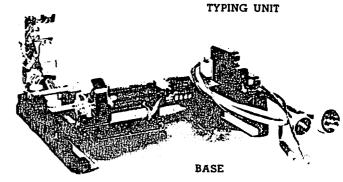




LINE RELAY




COVER FRONT PLATE (Sending-Receiving)






SET OF GEARS




COPYHOLDER


SPEED INDICATOR



KEYBOARD



MOTOR UNIT (Governed)





TRANSMITTER DISTRIBUTOR